

Kebbi State of Nigeria

REPORT of the Accountant General with **FINANCIAL STATEMENTS** for the Year ended 31st December, 2018



Table of Contents

Table of Content	i
Executive Governor, Kebbi State	ii
Deputy Governor, Kebbi State	iii
Hon. Commissioner, Finance	iv
Permanent Secretary, Finance	V
Accountant General, Kebbi State	vi
Director Main Account	vii
Members of Final Account Committee	viii
Accountant General's Report	1 - 2
Responsibility for Financial Statement	3
Auditor General's Certificate	4
Five Years Financial Summary	7
Statement of Cash Flow	8
Statement of Financial Position	13
Statement of Consolidated Revenue Fund	14
Statement of Capital Development Fund	16
Note 1 - 24	19 - 54





His Excellency Sen. Abubakar Atiku Bagudu Executive Governor, Kebbi State








His Excellency Col. Samaila D. Yombe (Rtd.) Deputy Governor, Kebbi State

KEBB STATE GOVERNMENT: 2018 REPORT OF THE ACCOUNTANT GENERAL



Ibrahim Mohammed Augie Hon. Commissioner, Finance




Dr. Usman Shehu Umar Permanent Secretary, Finance





Mohammed Sani Adamu Kangiwa, FCPA Ag. Accountant General





Abdulrahman A. Fakai, (CPA) Director Main Account







Transport Sector










Agricultural Sector





ACCOUNTANT GENERAL'S REPORT



INTRODUCTION

In accordance with the Finance (Control and Management) Act 1958, cap 144 LFN, as amended. It is my honour and privilege to present report on the accounts of the Government of Kebbi State of Nigeria with the Financial Statements for the year ended 31st December, 2018 together with the notes thereon.

STATEMENT OF ACCOUNTING POLICIES

Below are the summary of the most significant accounting policies adopted in the preparation of Kebbi State Government Accounts and Financial Statements for the year 2018.

BASIS OF ACCOUNTING

The Accounts and Financial Statements are prepared in accordance with IPSAS Cash Basis of Accounting by recognizing transaction only when cash is paid or received in accordance with Generally Accepted Accounting Practice (GAAP).

INVESTMENT

Shares and other Government Investments held by the State are stated at historical cost and under the supervision of Ministry of Finance, Kebbi State.

CAPITAL COST

These are recognizable in the year of occurrence only.

ASSET AND LIABILITIES

Assets are stated at their net value, while liabilities are recognized in full.

CONSOLIDATED REVENUE FUND

Consolidated Revenue Fund (CRF) represents the aggregated balance of the revenue and expenditure account after all the recurrent revenue and expenditure for the year have been recognized.

CAPITAL DEVELOPMENT FUND

Capital Development Fund (CDF) represents the aggregated balance after the capital receipts and expenditure for the year have been recognized. It also includes transfers from the Consolidated Revenue Fund (CRF) in line with the amount provided in the annual budget of the state.

RECURRENT REVENUE

Recurrent Revenue are revenue generated by the State from Taxes, Fine and Fees, Earnings and Sales, Rent on Government Property, Dividend Income from

ACCOUNTANT GENERAL'S REPORT



Investments and other incidental revenue. They are recognized in the Financial Statements when received.

RECURRENT EXPENDITURE

Recurrent Expenditures are expenditure on Personnel, Pension and gratuities, Salaries of Statutory office holders other overheads and public debt charges. They are recognized in the Financial Statements of the State when payments are made.

CONCLUSION

From the analysis above, I am of the opinion that

Government has performed well in the year under review. I commend the Staff of the Office of the Accountant General, Ministry of Finance and all other officers who have contributed to the successful preparation and publication of this year's Financial Statements.

MOHAMMED SANI ADAMU KANGIWA (FCPA) Ag. ACCOUNTANT GENERAL

RESPONSIBILITY FOR FINANCIAL REPORT



The Financial Statements have been prepared in accordance with the provisions of the Finance (Control and Management) Act of 1958 as amended. The Financial Statements comply with the Generally Accepted Accounting Practice (GAAP). As the Accountant General, and the state's Accounting Officer for receipts and payments of Government, I am responsible for the general supervision of accounts and the preparation of Annual Financial Statements.

To fulfill accounting and operating responsibilities, the Accountant General is responsible for establishing and maintaining an adequate system of internal control designed to provide reasonable assurance that the transactions recorded are within statutory authority and properly record the use of all public financial resources by the Government.

Responsibility for integrity and objectivity of financial statements rest entirely with the Government. Efforts have been made to ensure that the financial statements together with the notes there on reflect the financial position of Government as at 31st December 2018 and its operation for the year ended on that date..

MOHAMMED SANI ADAMU KANGIWA (FCPA) Ag. ACCOUNTANT GENERAL

AUDIT CERTIFICATE





In compliance with section 125(2) of the Constitution of the Federal Republic of Nigeria 1999, I have examined the accounts and financial statements of Kebbi State Government of Nigeria for the year ended 31st December 2018. Which have been prepared on the basic of the significant accounting policies as prescribed in the Public Finances (Control and Management) law of 1958.

Auditor General Responsibility: my responsibility b to express an opinion on these financial-statements based on the audit conducted in accordance with the auditing requirements and in accordance with the Nation Auditing standards for Public Sector Account of Nigeria. These standards require that we comply with ethical, requirements, plan and perform the audit to obtain reasonable assurance as to whether the financial, statements are free from material misstatement(s). **Opinion** : in the discharge of my responsibility as required by section 125(5) of the constitution of federal republic of Nigeria 1999, some projects and programs were verified in the concept of 'performance Audit

In my Opinion: project and programmes executed were satisfactory in consideration of funds employed. Furthermore the financial statement (No. 1-4) and related schedule give a true and fair view of the state of affairs of Kebbi State Government as at 31st December, 2018.

Faruk B. Rufa'i (CNA, CFA) AUDITOR GENERAL, KEBBI STATE



FIVE YEAR FINANCIAL SUMMARY



S/NO.	DESCRIPTION	2014	2015	2016	2017	2018
Α.	REVENUE					
1	Statutory Allocation	42,554,064,450.80	29,720,531,782.38	21,525,225,499.32	29,940,205,132.11	
2	Internal Generated Revenue	3,834,143,641.95	3,592,406,108.30	3,132,343,261.98	4,425,486,314.59	4,881,960,805.63
3	Value Added Tax	8,351,241,585.01	7,972,089,994.94	8,270,637,956.79	9,923,524,920.40	11,346,315,627.12
4	Grant & Reimbursement	2,000,000,000.00	1,685,382,882.89			
5	Extenal & Internal Loan	1,000,000,000.00	22,880,460,000.00	21,482,804,382.70	8,255,000,000.00	
6	Other Income	10,168,548,977.11	5,742,483,766.37	4,614,359,742.42	32,016,211,429.41	27,759,670,880.54
7	Sure -P	2,761,374,575.52				
8	Dividend Received from Companies	62,902,989.96	41,307,144.99	30,834,135.00	25,636,105.13	51,566,088.58
	TOTAL REVENUE	70,732,276,220.35	71,634,661,679.87	59,056,204,978.21	84,586,063,901.64	88,888,584,466.93
В.	EXPENDITURE					
1	Personnel Cost	7,925,947,340.19	20,870,533,920.68	18,634,410,058.54	22,653,350,874.62	22,743,094,122.60
2	Overhead Cost	4,490,408,528.97	10,492,490,024.30	5,059,458,371.62	8,754,910,125.15	11,940,544,710.93
3	Subvention	9,075,954,546.25				
4	Consolidated Revenue Fund Charges	6,391,128,880.93				
5	Loan Repayment (Internal Loan)	1,082,500,000.00	3,093,269,446.05	3,106,388,334.35	3,170,873,289.72	3,186,665,796.00
6	Loan Repayment (External Loan)	852,112,887.74	356,911,155.44	365,363,076.83	584,832,940.81	461,645,217.32
7	Capital Expenditure	39,658,738,965.07	10,704,766,036.17	31,849,706,285.23	59,673,158,806.30	46,331,298,080.26
	TOTAL PAYMENT	69,476,791,149.15	45,517,970,582.64	59,015,326,126.57	94,837,126,036.60	84,663,247,927.11
C.	CASH BALANCE					
1	Net Cash Balance	1,255,485,071.20	26,116,691,097.23	40,878,851.64	(10,251,062,134.96)	4,225,336,539.82
2	Opening Balance	3,224,885,372.22	4,480,370,443.42	30,597,061,540.65	30,635,940,392.29	20,384,878,257.33
3	Closing Balance	4,480,370,443.42	30,597,061,540.65	30,637,940,392.29	20,384,878,257.33	24,610,214,797.15

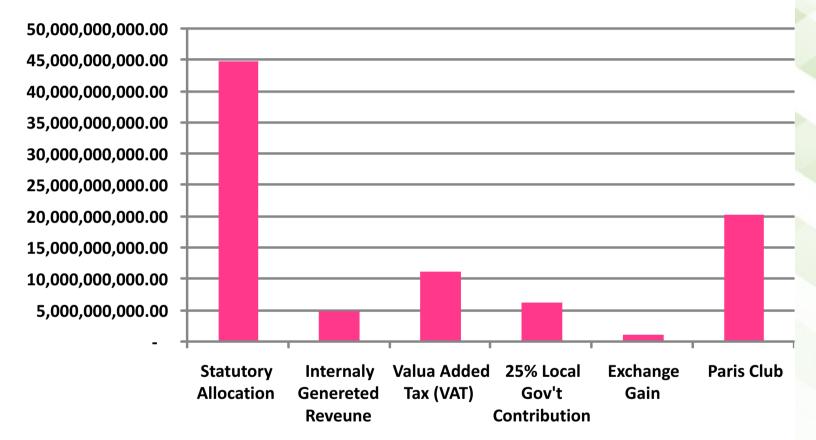
CASH FLOW STATEMENT



CASH FLOW FROM OPERATING ACTIVITIES	NOTES	CURRENT YEAR	PREVIOUS YEAR
ADD RECEIPT		ACTUAL 2018	ACTUAL 2017
		Ν	N
Statutory Allocation From FAAC	1	44,849,071,065.06	29,940,205,132.11
Internaly Genereted Reveune	2	4,881,960,805.63	4,425,486,314.59
Valua Added Tax (VAT)	3	11,346,315,627.12	9,923,524,920.40
Miscellaneous (Excess Petrol Profit Tax)	4		1,454,337,924.63
Local Gov't Contribution(25% For Developmental Project)	5	6,247,806,332.75	5,077,700,959.31
Exchange Gain	6	1,145,276,081.25	2,411,024,508.47
Paris Club	7	20,366,588,466.54	23,073,148,037.00
TOTAL RECIEPT		88,837,018,378.35	76,305,427,796.51
LESS PAYMENT			
Personnel Cost	ST3	22,743,094,122.60	22,653,350,874.62
Overhead Cost	— — ST3 — —	— — —11 , 94 0 ,544,710. 9 3 —	— — — — 8, 7 54 ,9 10,125.15
TOTAL PAYMENT		34,683,638,833.53	31,408,260,999.77
NET CASH FLOW FROM OPERATING ACTIVITIES		54,153,379,544.82	44,897,166,796.74
CASH FLOW FROM INVESTMENT ACTIVITIES			
Purchase/Construction of Assets	12	(46,331,298,080.26)	(59,673,158,806.30)
Dividend Received from Companies	13	51,566,088.58	25,636,105.13
NET CASH FLOW FROM INVESTMENT ACTIVITIES		(46,279,731,991.68)	(59,647,522,701.17)
CASH FLOW FROM FINANCING ACTIVITIES			
Internal Loans (Budget support Facility)	14		8,255,000,000.00
Loan Repayment (External Loan)	15	(461,645,217.32)	(584,832,940.81)
Loan Repayment (Internal Loan)	16	(3,186,665,796.00)	(3,170,873,289.72)
Net Cash Flow From Financing Activities		(3,648,311,013.32)	4,499,293,769.47
Net Cash Flow From All Activities		4,225,336,539.82	(10,251,062,134.96)
Cash & its Equivalent 1-01-2018		20,384,878,257.33	30,635,940,392.29
Cash & its Equivalent 31-12-2018	17	24,610,214,797.15	20,384,878,257.33



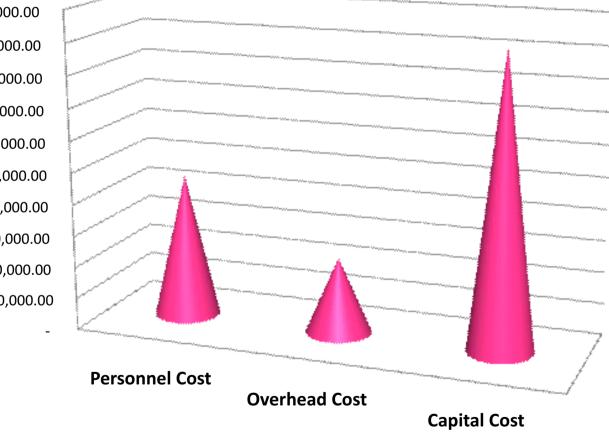
REVENUE RECIEVED





EXPENDITURE FOR THE YEAR

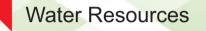
50,000,000,000.00 45,000,000,000.00 30,000,000,000.00 30,000,000,000.00 25,000,000,000.00 20,000,000,000.00 15,000,000,000.00 5,000,000,000.00







WATER WORKS



Water Resources







Education Sector

Education Sector





STATEMENT OF FINANCIAL POSITION (Assets and Liabilities)

	NOTES	CURRENT YEAR ACTUAL 2018	PREVIOUS YEAR ACTUAL 2017
ASSETS		N	N
LIQUID ASSETS			
Cash & Bank Balance	ST1	24,610,214,797.15	20,384,878,257.33
Downpayment to Contractors			
Special Imprest	18	5,174,312,981.49	3,537,094,869.55
SUB TOTAL		29,784,527,778.64	23,921,973,126.88
INVESTMENTS			
State Investment	19	1,639,456,974.26	1,648,522,831.41
Staff Loans & Advances	20	413,198,982.72	511,642,204.72
Liability Over Asset		111,586,865,342.00	42,156,317,906.25
SUB TOTAL		113,639,521,298.98	44,316,482,942.38
TOTAL ASSET		143,424,049,077.62	68,238,456,069.26
Public Fund			
Capital Development fund	ST4	24,563,117,800.39	20,389,347,349.15
LIABILITIES			
Contractual Obligation		26,262,396,072.83	4,076,853,845.32
Outstanding Pension/Gratuty		2,224,768,713.93	5,036,380,916.51
Outstanding Salaries/other staff claim			8,043,158.45
External Loan	21	22,931,533,303.91	20,010,853,594.83
Internal Loan	22	67,442,233,186.56	18,716,977,205.00
TOTAL LIBILITIES		143,424,049,077.62	68,238,456,069.26



STATEMENT OF CONSOLIDATED REVENUE FUND

PREVIOUS YEAR	DETAIL	NOTE	ORIGINAL YEAR	CURRENT YEAR	VARIANCE
ACTUAL 2017			BUDGETED 2018	ACTUAL 2018	
			Ν	N	Ν
29,940,205,132.11	Statutory Allocation	1	35,995,834,878.00	44,849,071,065.06	(8,853,236,187.06)
3,081,224,269.65	Taxes (Direct & Indirect)	2	4,953,297,332.00	3,632,453,270.18	1,320,844,061.82
330,599,573.66	Fines	2	337,826,312.40	466,494,885.98	(128,668,573.58)
220,399,715.77	Fees	2	225,217,541.60	310,996,590.65	(85,779,049.05)
522,438,413.65	Licences	2	38,860,000.00	131,292,557.57	(92,432,557.57)
20,499,682.67	Rent on Gov't Property	2	309,150,000.00	61,340,113.99	247,809,886.01
75,568,827.65	Interest and Dividend	2	94,558,814.00	28,748,216.91	65,810,597.09
69,804,131.94	Earning	2	318,316,000.00	26,767,983.92	291,548,016.08
104,706,197.92	Sales	2	477,474,000.00	62,458,629.14	415,015,370.86
	Re-Imbursement	2	245,000,000.00	6,303,000.00	238,697,000.00
245,501.68	Miscellaneous	2	300,000.00	155,105,557.29	(154,805,557.29)
23,073,148,037.00	Paris Club	7		20,366,588,466.54	(20,366,588,466.54)
57,438,839,483.70	TOTAL		42,995,834,878.00	70,097,620,337.23	(27,101,785,459.23)
	LESS: EXPENDITURE				



STATEMENT OF CONSOLIDATED REVENUE FUND (Contd.)

	PERSONNEL COST				
7,142,234,572.89	Ministries	8	8,724,436,887.00	7,551,976,843.82	1,172,460,043.18
8,427,219,275.74	Board and Parastatals	10A	9,469,665,537.00	9,279,596,760.97	190,068,776.03
7,083,897,025.99	CRF Charges	11	7,647,168,954.00	5,911,520,517.81	1,735,648,436.19
22,653,350,874.62	TOTAL PERSONNEL COST		25,841,271,378.00	22,743,094,122.60	3,098,177,255.40
	OVERHEAD COST				
7,193,412,494.02	Ministries	9	7,874,171,315.00	6,464,036,184.39	1,410,135,130.61
1,508,169,385.89	Board and Parastatals	10B	3,540,264,204.00	1,499,974,304.63	2,040,289,899.37
53,328,245.24	CRF Charges	11	5,740,127,981.00	3,976,534,221.91	1,763,593,759.09
8,754,910,125.15	TOTAL OVERHEAD COST		17,154,563,500.00	11,940,544,710.93	5,214,018,789.07
31,408,260,999.77	TOTAL PAYMENT		42,995,834,878.00	34,683,638,833.53	10,428,037,578.14
	Operating Balance	·		-35,413,981,503.70	
	Appropriation/Transfer				
20,823,054,251.09	Transfer to CDF	ST4		31,765,670,490.38	(20,823,054,251.09)
584,832,940.81	External Loan Repayment	15	1,084,832,940.00	461,645,217.32	623,187,722.68
3,186,665,796.00	Internal Loan Repayment	16	4,241,440,041.00	3,186,665,796.00	1,054,774,245.00

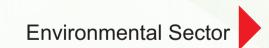


STATEMENT OF CAPITAL DEVELOPMENT FUND


PREVIOUS YEAR	DESCRIPTION	NOTE	ORIGINAL	CURRENT YEAR	VARIANCE
ACTUAL 2017			BUDGET 2018	ACTUAL 2018	
			Ν	Ν	Ν
32,117,863,591.55	Opening Balance			20,389,347,349.15	(20,389,347,349.15)
20,823,054,251.09	Transfer From CRF	ST3	18,089,216,867.00	31,765,670,490.38	(13,676,453,623.38)
	ADD CAPITAL RECEIPTS				-
9,923,524,920.40	Value Added Tax	3	10,226,659,864.00	11,346,315,627.12	(1,119,655,763.12)
1,454,337,924.63	Miscellaneous(Excess PPT)	4	25,106,491,637.00		25,106,491,637.00
5,077,700,959.31	Local Gov't Contribution	5		6,247,806,332.75	(6,247,806,332.75)
2,411,024,508.47	Exchange Gain	6		1,145,276,081.25	(1,145,276,081.25)
	Internal Loans		28,624,708,001.00		28,624,708,001.00
8,255,000,000.00	Budget Support Facility	14			-
	External Loans		3,394,000,000.00		3,394,000,000.00
	Grants		22,784,653,130.00		22,784,653,130.00
80,062,506,155.45	TOTAL CAPITAL RECEIPTS		108,225,729,499.00	70,894,415,880.65	37,331,313,618.35
	LESS : CAPITAL EXPENDITURE				
27,752,934,531.21	Economic Sector		42,906,079,127.00	22,623,002,594.02	20,283,076,532.98
15,426,093,999.91	Social Sector		28,380,211,394.00	9,940,312,287.00	18,439,899,107.00
6,428,255,862.91	Regional Sector (Environmental)		10,436,199,581.00	3,865,993,309.01	6,570,206,271.99
10,065,874,412.27	Administration Sector		25,912,979,667.00	9,901,989,890.23	16,010,989,776.77
	Contigency Fund		590,259,730.00		590,259,730.00
59,673,158,806.30	TOTAL CAPITAL EXPENDITURE	12	108,225,729,499.00	46,331,298,080.26	61,894,431,418.74
20,389,347,349.15	CLOSING BALANCE			24,563,117,800.39	



Environmental Sector









Health Sector







GROSS STATUTORY ALLOCATION



S/NO	MONTH	STATUTORY	ORIGINAL	VARIANCE
		ALLOCATION	BUDGET	
		2018	2018	
		N	Ν	Ν
1	JANUARY	3,656,333,660.48	2,999,652,906.50	656,680,753.98
2	FEBRUARY	3,521,973,277.78	2,999,652,906.50	522,320,371.28
3	MARCH	3,638,010,387.79	2,999,652,906.50	638,357,481.29
4	APRIL	3,140,996,383.71	2,999,652,906.50	141,343,477.21
5	MAY	3,902,579,794.80	2,999,652,906.50	902,926,888.30
6	JUNE	3,796,026,726.96	2,999,652,906.50	796,373,820.46
7	JULY	3,796,026,726.96	2,999,652,906.50	796,373,820.46
8	AUGUST	3,810,917,870.37	2,999,652,906.50	811,264,963.87
9	SEPTEMBER	3,882,451,592.51	2,999,652,906.50	882,798,686.01
10	OCTOBER	3,719,506,826.52	2,999,652,906.50	719,853,920.02
11	NOVEMBER	4,016,723,640.06	2,999,652,906.50	1,017,070,733.56
12	DECEMBER	3,967,524,177.12	2,999,652,906.50	967,871,270.62
	TOTAL	44,849,071,065.06	35,995,834,878.00	8,853,236,187.06

DETAILS OF RECURRENT REVENUE



HEAD	REVENUE DESCRIPTION	PREVIOUS YEAR ACTUAL 2017	ORIGINAL BUDGET 2018	CURRENT YEAR ACTUAL 2018	VARIANCE
		N	N	N	N
12010000	Taxes	3,081,224,269.65	4,953,297,332.00	3,632,453,270.18	(1,872,073,062.35)
12020500	Fine	330,599,573.66	337,826,312.40	466,494,885.98	(7,226,738.74)
12020400	Fees	220,399,715.77	225,217,541.60	310,996,590.65	(4,817,825.83)
12020000	Licences	522,438,413.65	38,860,000.00	131,292,557.57	483,578,413.65
12020700	Earning	69,804,131.94	318,316,000.00	26,767,983.92	(248,511,868.06)
12020600	Sales	104,706,197.92	477,474,000.00	62,458,629.14	(372,767,802.08)
12020800	Rent on Gov't Property	20,499,682.67	309,150,000.00	61,340,113.99	(288,650,317.33)
12021200/12021000	Interest Recieved & Dividends	75,568,827.65	94,558,814.00	28,748,216.91	(18,989,986.35)
	Sub Total	4,425,240,812.91	6,754,700,000.00	4,720,552,248.34	(2,329,459,187.09)
12021300	Re-Imbursement		245,000,000.00	6,303,000.00	(238,697,000.00)
	Sub Total	0.00	245,000,000.00	6,303,000.00	(238,697,000.00)
14070000	Miscellaneous	245,501.68	300,000.00	155,105,557.29	(54,498.32)
	Sub Total	245,501.68	300,000.00	155,105,557.29	(54,498.32)
	Total Internally Generated Revenue	4,431,789,314.59	7,000,000,000.00	4,881,960,805.63	(2,568,210,685.41)



NOTE 3



S/NO	MONTH	ORIGINAL	CURRENT YEAR	VARIANCE
		BUDGET 2018	ACTUAL 2018	
1	JANUARY	852,221,655.37	847,292,441.82	(4,929,213.55)
2	FEBRUARY	852,221,655.33	973,456,229.22	121,234,573.89
3	MARCH	852,221,655.33	937,780,438.42	85,558,783.09
4	APRIL	852,221,655.33	874,796,994.28	22,575,338.95
5	MAY	852,221,655.33	883,145,425.32	30,923,769.99
6	JUNE	852,221,655.33	967,860,517.25	115,638,861.92
7	JULY	852,221,655.33	967,860,517.25	115,638,861.92
8	AUGUST	852,221,655.33	826,317,440.46	(25,904,214.87)
9	SEPTEMBER	852,221,655.33	1,192,111,160.67	339,889,505.34
10	OCTOBER	852,221,655.33	844,605,867.06	(7,615,788.27)
11	NOVEMBER	852,221,655.33	1,088,358,854.66	236,137,199.33
12	DECEMBER	852,221,655.33	942,729,740.71	90,508,085.38
	TOTAL	10,226,659,864.00	11,346,315,627.12	1,119,655,763.12



DETAILS OF EXCESS PPT/STABILIZATION



S/NO	MONTH	ORIGINAL	CURRENT YEAR	VARIANCE
		BUDGET 2018	ACTUAL 2018	
1	JANUARY	2,092,207,636.42		2,092,207,636.42
2	FEBRUARY	2,092,207,636.42		2,092,207,636.42
3	MARCH	2,092,207,636.42		2,092,207,636.42
4	APRIL	2,092,207,636.42		2,092,207,636.42
5	MAY	2,092,207,636.42		2,092,207,636.42
6	JUNE	2,092,207,636.42		2,092,207,636.42
7	JULY	2,092,207,636.38		2,092,207,636.38
8	AUGUST	2,092,207,636.42		2,092,207,636.42
9	SEPTEMBER	2,092,207,636.42		2,092,207,636.42
10	OCTOBER	2,092,207,636.42		2,092,207,636.42
11	NOVEMBER	2,092,207,636.42		2,092,207,636.42
12	DECEMBER	2,092,207,636.42		2,092,207,636.42
	TOTAL	25,106,491,637.00	-	25,106,491,637.00



DETAILS OF 25% LOCAL GOVT. CONTRIBUTION



MONTH	ESTIMATE 2018	ACTUAL 2018	VARIANCE
JANUARY		666,340,682.75	666,340,682.75
FEBRUARY		675,182,444.02	675,182,444.02
MARCH		669,398,190.29	669,398,190.29
APRIL		691,452,597.10	691,452,597.10
MAY		596,988,429.24	596,988,429.24
JUNE		741,737,556.50	741,737,556.50
JULY			-
AUGUST			-
SEPTEMBER			-
OCTOBER		736,332,223.37	736,332,223.37
NOVEMBER		706,942,086.74	706,942,086.74
DECEMBER		763,432,122.74	763,432,122.74
TOTAL	-	6,247,806,332.75	6,247,806,332.75

DETAILS OF EXCHANGE GAIN



S/NO	MONTH	ORIGINAL	CURRENT YEAR	VARIANCE
		BUDGET 2018	ACTUAL 2018	
1	JANUARY		109,663,129.04	109,663,129.04
2	FEBRUARY			-
3	MARCH		4,869,711.00	4,869,711.00
4	APRIL		404,753,604.84	404,753,604.84
5	MAY		3,116,603.15	3,116,603.15
6	JUNE			-
7	JULY			-
8	AUGUST		159,828,289.10	159,828,289.10
9	SEPTEMBER		1,060,925.61	1,060,925.61
10	OCTOBER		1,799,367.27	1,799,367.27
11	NOVEMBER			-
12	DECEMBER		460,184,451.24	460,184,451.24
	TOTAL	-	1,145,276,081.25	1,145,276,081.25

DETAILS OF PARIS CLUB REFUND RECEIVED

NOTE 7



MONTH	ESTIMATE 2018	TOTAL AMOUNT	
JANUARY	926,512,421.17		(926,512,421.17)
FEBRUARY	926,512,421.17		(926,512,421.17)
MARCH	926,512,421.17		(926,512,421.17)
APRIL	926,512,421.17		(926,512,421.17)
MAY	926,512,421.17		(926,512,421.17)
JUNE	926,512,421.17		(926,512,421.17)
JULY	926,512,421.17		(926,512,421.17)
AUGUST	926,512,421.17		(926,512,421.17)
SEPTEMBER	926,512,421.17		(926,512,421.17)
OCTOBER	926,512,421.13	20,366,588,466.54	19,440,076,045.41
NOVEMBER	926,512,421.17		(926,512,421.17)
DECEMBER	926,512,421.17		(926,512,421.17)
	11,118,149,054.00	20,366,588,466.54	9,248,439,412.54



DETAILS OF PERSONNEL COST



HEAD	MINISTRY/DEPARTMENT	PREVIOUS YEAR	ORIGINAL	CURRENT YEAR	VARIANCE
		ACTUAL 2017	BUDGET 2018	ACTUAL 2018	
		N	Ν	Ν	Ν
011100100100	Government House	34,410,430.26	47,201,440.00	32,488,956.58	14,712,483.42
011100100200	Deputy Governor's Office		10,000,000.00		10,000,000.00
	Executive Office of the Governor				-
011101700100	Cabinet Office	234,550,327.58	600,000,000.00	359,985,166.75	240,014,833.25
011101800100	Special Services Department	6,344,206.72	7,000,000.00	5,818,386.59	1,181,613.41
011101300100	Careers & General Administration	176,915,345.41	217,000,000.00	192,823,503.68	24,176,496.32
055100100100	Ministry for Local Gov't & Cheftancy	47,409,420.43	52,000,000.00	48,662,527.43	3,337,472.57
014000100200	Local Government Audit	28,262,512.26	30,091,936.00	29,584,672.19	507,263.81
012500500100	Establishment and Pension	170,391,380.08	174,000,000.00	169,236,718.65	4,763,281.35
025300100100	Ministry of Land and Hausing	90,180,808.08	112,000,000.00	97,554,245.13	14,445,754.87
011111300100	Directorate Of Protocol	19,696,748.55	20,620,306.00	19,170,658.92	1,449,647.08
021500100100	Ministry of Agric & Natural Res	217,099,591.73	270,800,000.00	215,413,781.28	55,386,218.72
022200100100	Ministry of Commerce	70,688,694.42	72,600,000.00	71,346,571.33	1,253,428.67
051700100100	Ministry of Education	284,457,002.63	315,000,000.00	280,062,123.94	34,937,876.06
051900100100	Ministry of Higher Education	343,887,005.74	400,000,000.00	351,387,355.73	48,612,644.27
022000100100	Ministry of Finance	420,569,078.20	430,900,942.00	429,055,978.48	1,844,963.52
	Ministry of Budget & Economic				
022000300100	Planning	29,522,667.99	44,000,000.00	37,304,695.62	6,695,304.38
022000700100	Accountant General's Office				-
052100100100	Ministry of Health	2,966,652,304.58	3,314,750,000.00	3,152,145,030.72	162,604,969.28
012300100100	Ministry of Information & Culture	91,167,440.16	81,873,132.00	81,760,170.34	112,961.66
051300100100	Ministry of Youth & Sports	44,863,477.75	40,000,000.00	40,000,000.00	-
032600100100	Ministry of Justice	57,136,186.42	71,150,361.00	56,586,744.94	14,563,616.06
023400100100	Ministry of Works & Transport	308,011,759.05	339,000,000.00	296,606,549.22	42,393,450.78
025200100100	Ministry of Water Resources	90,696,060.57	96,361,847.00	86,106,809.06	10,255,037.94
051400100100	Ministry of Women Affiars	56,510,609.42	65,000,000.00	51,172,289.73	13,827,710.27



DETAILS OF PERSONNEL COST (contd.)

	JUDICIARY:-				-
032605100100	High Court of Justice	401,821,354.28	500,927,093.00	420,632,871.30	80,294,221.70
032605300100	Sharia Court	384,352,954.66	718,606,203.00	399,514,276.09	319,091,926.91
031801100100	Judicial Service Commission	37,979,525.61	35,000,000.00	27,880,701.80	7,119,298.20
053500100100	Ministry of Environment	136,058,061.10	139,200,000.00	133,600,758.93	5,599,241.07
011103700100	Local Gov't Service Commission	2,755,055.90	4,599,564.00	3,471,121.51	1,128,442.49
014000100100	Office of the State Auditor General	42,765,251.89	49,652,576.00	41,949,725.97	7,702,850.03
014700100100	Civil Service Commission	36,947,702.38	37,217,750.00	36,266,614.22	951,135.78
025000100100	Fiscal Responsibility Commission				-
021600100100	Ministry Animal Health Husbandry				-
	and Fisheries	310,131,609.04	427,883,737.00	384,387,837.69	43,495,899.31
023400200100	Office of the Surveyor General				-
	GRAND TOTAL	7,142,234,572.89	8,724,436,887.00	7,551,976,843.82	1,172,460,043.18

DETAILS OF OVERHEAD COST

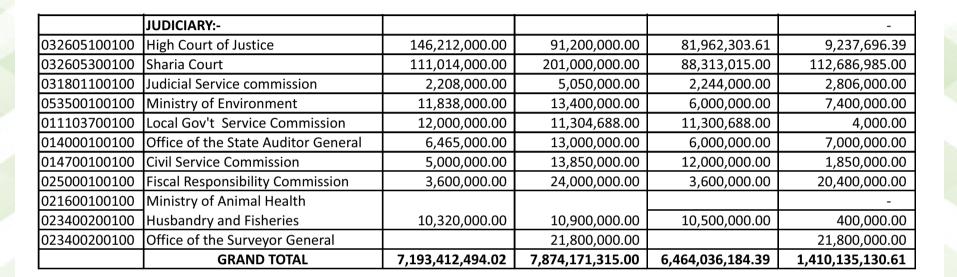


N	0	Т	F	9
	-		_	-

HEAD	MINISTRY/DEPARTMENT	PREVIOUS YEAR	ORIGINAL	CURRENT YEAR	VARIANCE
		ACTUAL 2017	BUDGET 2018	ACTUAL 2018	
		Ν	Ν	Ν	Ν
011100100100	Government House	2,213,350,305.40	1,814,081,070.00	2,067,034,344.00	(252,953,274.00)
011100100200	Deputy Governor's Office	94,000,000.00	126,500,000.00	96,500,000.00	30,000,000.00
	Executive Office of the Governor				-
011101700100	Cabinet Office	1,672,584,648.08	1,793,254,557.00	2,691,214,268.64	(897,959,711.64)
011101800100	Special Services Department	81,532,764.00	82,781,000.00	82,681,000.00	100,000.00
011101300100	Careers & General Administration	13,117,000.00	24,000,000.00	16,532,000.00	7,468,000.00
055100100100	Ministry for Local Gov't & Chieftancy	6,000,000.00	11,000,000.00	6,000,000.00	5,000,000.00
014000100200	Local Government Audit	1,800,000.00	1,800,000.00	1,800,000.00	-
012500500100	Establishment and Pension	63,101,375.00	132,100,000.00	16,589,600.00	115,510,400.00
025300100100	Ministry of Land and Housing	8,969,500.00	13,600,000.00	10,658,000.00	2,942,000.00
011111300100	Directorate Of Protocol	29,188,000.00	120,700,000.00	24,000,000.00	96,700,000.00
021500100100	Ministry of Agric & Natural Res	12,380,000.00	15,900,000.00	13,600,000.00	2,300,000.00
022200100100	Ministry of Commerce	29,468,000.00	29,600,000.00	9,000,000.00	20,600,000.00
051700100100	Ministry of Education	919,179,436.00	1,197,000,000.00	618,098,589.75	578,901,410.25
051900100100	Ministry of Higher Education	923,970,700.00	112,000,000.00	66,983,129.50	45,016,870.50
022000100100	Ministry of Finance	265,992,469.22	315,000,000.00	94,595,633.97	220,404,366.03
022000300100	Min. Budget & Economic Planning	24,009,666.66	60,100,000.00	23,184,999.96	36,915,000.04
022000700100	Accountant General's Office	32,869,000.00	191,000,000.00	20,030,000.00	170,970,000.00
052100100100	Ministry of Health	252,172,463.00	884,050,000.00	219,035,500.00	665,014,500.00
012300100100	Ministry of Information	19,708,000.00	49,700,000.00	12,720,000.00	36,980,000.00
051300100100	Ministry of Youth Empowerment	45,054,000.00	64,500,000.00	18,530,800.00	45,969,200.00
032600100100	Ministry of Justice	127,042,666.66	360,300,000.00	77,788,999.96	282,511,000.04
023400100100	Ministry of Works & Transport	20,988,000.00	24,450,000.00	10,299,312.00	14,150,688.00
025200100100	Ministry of Water Resources	8,591,000.00	23,050,000.00	23,050,000.00	-
051400100100	Ministry of Women Affiars	19,686,500.00	22,200,000.00	22,190,000.00	10,000.00









DETAILS OF PERSONNEL COST (BOARD & PARASTATALS)

HEAD	MINISTRY/DEPARTMENT	PREV.YEAR 2017	ORIGINAL	CURRENT YEAR	VARIANCE
		ACTUAL	BUDGET 2018	ACTUAL 2018	
CODES		Ν	Ν	N	N
025305300100	Kebbi Urban Development Authority	137,216,096.63	150,000,000.00	134,223,668.73	15,776,331.27
012300400100	Kebbi Radio	89,924,886.75	90,000,000.00	105,686,589.98	(15,686,589.98)
051701900100	College of Education Argungu	441,749,636.00	350,000,000.00	448,971,365.00	(98,971,365.00)
051701800100	Polytechnic Dakin Gari	349,936,772.00	350,000,000.00	354,456,772.00	(4,456,772.00)
051705600100	Scholarship Board	5,205,351.41	5,264,284.00	4,910,922.99	353,361.01
011103800100	Pilgrims Welfare Agency	12,751,435.81	15,000,000.00	11,446,103.25	3,553,896.75
	Hospital Management				-
011102700100	NYSC				-
023100300100	Rural Electricity Board	37,979,127.00	45,000,000.00	31,671,119.65	13,328,880.35
025210200100	Water Board	134,157,676.02	140,000,000.00	133,792,433.25	6,207,566.75
022008001100	Board of Internal Revenue	59,389,838.81	62,000,000.00	68,944,730.73	(6,944,730.73)
021502100100	College of Agriculture Zuru	714,970,984.33	730,000,000.00	707,217,877.48	22,782,122.52
051703100100	Usman Danfodio University Sokoto			36,000,000.00	(36,000,000.00)
032600200100	Law Reform Commission	5,939,454.06	7,500,000.00	6,104,151.32	1,395,848.68
021210200100	Kebbi Agric Development Authority(KARDA)	355,217,893.45	400,000,000.00	373,401,972.02	26,598,027.98
012300200100	History Beruau				-
051701000100	Agency For Adult & NonFormal Education	20,463,057.70	24,300,000.00	19,361,583.58	4,938,416.42
051700800100	Library Board	27,769,316.68	29,000,000.00	32,242,606.52	(3,242,606.52)
	LIASON OFFICES:-				-
011102100100	Liason Office Abuja	3,209,858.25	4,000,000.00	3,294,395.40	705,604.60
011102900100	Liason Office Lagos				-
011102200100	Liason Office Kaduna	4,397,501.89	5,000,000.00	4,007,736.96	992,263.04
011102300100	Liason Office Sokoto	1,502,004.09	2,600,000.00	1,209,071.48	1,390,928.52
052102600100	Sir Yahaya Memorial Hospital	449,306,619.78	475,000,000.00	517,429,365.28	(42,429,365.28)

NOTE 10A DETAILS OF PERSONNEL COST (BOARD & PARASTATALS) (contd.)

051702600100	Arabic & Islamic Education Board (AIEB)	364,385,615.64	365,000,000.00	374,117,765.58	(9,117,765.58)
025301000100	State Housing Corporation	10,054,384.61	11,500,000.00	8,850,928.68	2,649,071.32
051705700100	Secondry Schools Management Board (SSMB)	1,493,175,561.14	1,500,000,000.00	1,507,967,404.23	(7,967,404.23)
051702800100	College of Preliminary Studies Yauri	217,349,001.27	288,000,000.00	247,084,840.00	40,915,160.00
012300300100	Kebbi Television (KBTV)	100,067,613.64	102,056,757.00	101,782,107.29	274,649.71
025305600100	State Manpower Committee				-
011102400100	Islamic Preaching Board	2,731,818.12	4,500,000.00	2,908,663.20	1,591,336.80
025210300100	RUWATSAN	2,681,391.76	3,500,000.00	2,590,426.08	909,573.92
052110600100	School of Health Technology Jega	106,372,623.40	136,000,000.00	156,192,442.50	(20,192,442.50)
053501600100	Kebbi Environmental Protection Agency (KESEPA)	9,245,463.53	12,500,000.00	10,146,065.62	2,353,934.38
011103600100	Pri.Sch Staff Pension Board	2,421,078.57	2,500,000.00	2,776,757.24	(276,757.24)
052110500100	Community Direct Treatment/Review				-
011103500100	Local Government Pension Board	1,599,181.47	2,500,000.00	1,628,299.44	871,700.56
022205200100	Tourism Board	24,631,464.46	27,500,000.00	23,941,972.75	3,558,027.25
021510900100	Forestry 11 Project	16,724,941.29	22,600,000.00	16,059,138.74	6,540,861.26
014800100100	State Independent Electoral Com. (INEC)	2,526,175.85		2,962,483.44	(2,962,483.44)
022205300100	Birnin Kebbi Central Market	31,529,241.23	32,000,000.00	25,022,966.01	6,977,033.99
021511000100	KASCOM				-
052110400100	School of Nursing and Midwifery	152,839,173.85	153,000,000.00	165,507,187.98	(12,507,187.98)
011102500100	Religious Affairs			35,880,000.00	(35,880,000.00)
025305001100	Project Financial Magt Unit (PFMU)	3,177,646.15		3,316,544.28	(3,316,544.28)
011100800100	Kebbi State Emergency Management Agency (SEMA)				-
051400200100	Social Security Welfare Fund				-



NOTE 10A DETAILS OF PERSONNEL COST (BOARD & PARASTATALS) (contd.)

	GRAND TOTAL	8,427,219,275.74	9,469,665,537.00	9,279,596,760.97	190,068,776.03
	Kebbi State Development Fund			1,509,004.92	(1,509,004.92)
	Kebbi State Tsangaya Almajiri School			24,441,974.30	(24,441,974.30)
	Kebbi State Medical Centre Kalgo		302,000,000.00		302,000,000.00
052110300100	Kebbi State Health System Dev. Proj. II			1,492,059.90	(1,492,059.90)
022000600100	Youth Empowerment Social Support Operation (YESSO)				-
011200400100	House of Assembly Service Commission	3,926,615.89	4,000,000.00	3,926,615.89	73,384.11
011200300100	House of Assembly	147,494,313.37	148,129,184.00	341,278,008.89	(193,148,824.89)
022000500100	Micro Finance Banks Operation		1,815,312.00		1,815,312.00
052110700100	Community and Social Development Project (CSDP)				-
022000400100	KBS Bureau of Statistics				-
023400500100	Sir Ahmadu Bello International Airport B/Kebbi	41,726,080.55	46,500,000.00	38,930,929.58	7,569,070.42
055100200100	Council of Chiefs		2,400,000.00		2,400,000.00
011102100900	Kebbi State Contributiry Pension Board			27,336,306.60	(27,336,306.60)
011101000100	Due Process				-
011103300100	State Agency for Control of AIDs/HIV				-
052100300100	Primary Health Care Development Agency		3,000,000.00		3,000,000.00
051702100100	Kebbi State University Aliero	1,346,567,987.00	1,688,000,000.00	1,346,567,988.00	341,432,012.00
051702700100	Abdullahi Fodio Islamic Center	59,701,806.86	71,000,000.00	59,044,706.54	11,955,293.46
051700300100	State Universal Basic Education (SUBEB)	1,435,202,585.43	1,655,000,000.00	1,751,960,707.67	(96,960,707.67)



NOTE 10B DETAILS OF OVERHEAD COST (BOARD & PARASTATALS)

HEAD	MINISTRY/DEPARTMENT	PREV.YEAR 2017	ORIGINAL	CURRENT YEAR	VARIANCE
		ACTUAL	BUDGET 2018	ACTUAL 2018	
		N	Ν	Ν	Ν
025305300100	Kebbi Urban Development Authority	9,180,000.00	17,050,000.00	12,000,000.00	5,050,000.00
012300400100	Kebbi Radio	4,800,000.00	8,000,000.00	4,800,000.00	3,200,000.00
051701900100	College of Education Argungu	26,000,000.00	40,000,000.00	24,000,000.00	16,000,000.00
051701800100	Polytechnic Dakin Gari	34,000,000.00	60,000,000.00	24,000,000.00	36,000,000.00
051705600100	Scholarship Board	3,000,000.00	3,500,000.00	3,000,000.00	500,000.00
011103800100	Pilgrims Welfare Agency	3,600,000.00	11,100,000.00	3,600,000.00	7,500,000.00
	Hospital Management	146,550,000.00	180,000,000.00	160,200,000.00	19,800,000.00
011102700100	N Y S C	600,000.00		600,000.00	(600,000.00)
023100300100	Rural Electricity Board (REB)	3,600,000.00	4,000,000.00	3,600,000.00	400,000.00
025210200100	Water Board		210,000,000.00		210,000,000.00
022008001100	Board of Internal Revenue (BIR)	22,623,465.89	112,310,000.00	74,273,660.63	38,036,339.37
021502100100	College of Agriculture Zuru	12,000,000.00	24,000,000.00	12,000,000.00	12,000,000.00
051703100100	Usman Danfodio University Sokoto	6,000,000.00	6,000,000.00		6,000,000.00
032600200100	Law Reform Commission	2,400,000.00	2,550,000.00	2,400,000.00	150,000.00
021210200100	Kebbi Agric Development Authority (KARDA)	4,800,000.00	8,500,000.00	4,800,000.00	3,700,000.00
012300200100	History Beruau		3,600,000.00		3,600,000.00
051701000100	Agency For Adult & NonFormal Education	1,800,000.00	2,240,000.00	1,800,000.00	440,000.00
051700800100	Library Board	6,000,000.00	10,000,000.00	6,000,000.00	4,000,000.00
	LIASON OFFICES:-				-
011102100100	Liason Office Abuja	8,500,000.00	12,000,000.00	38,451,000.00	(26,451,000.00)
011102900100	Liason Office Lagos	1,800,000.00	2,275,000.00	1,800,000.00	475,000.00
011102200100	Liason Office Kaduna	2,860,000.00	4,000,000.00	3,920,000.00	80,000.00
011102300100	Liason Office Sokoto	1,800,000.00	3,000,000.00	1,800,000.00	1,200,000.00
052102600100	Sir Yahaya Memorial Hospital	36,000,000.00	72,400,000.00	36,000,000.00	36,400,000.00



NOTE 10B DETAILS OF OVERHEAD COST (BOARD & PARASTATALS)(contd.)

051702600100	Arabic & Islamic Education Board (AIEB)	24,494,000.00	36,000,000.00	28,650,000.00	7,350,000.00
025301000100	State Housing Corporation	1,800,000.00	2,400,000.00	1,800,000.00	600,000.00
051705700100	Secondry Schools Management Board	102,998,000.00	161,000,000.00	137,601,244.00	23,398,756.00
051702800100	College of Preliminary Studies Yauri	12,000,000.00	64,550,000.00	12,000,000.00	52,550,000.00
012300300100	Kebbi Television (KBTV)	6,600,000.00	18,550,000.00	6,600,000.00	11,950,000.00
025305600100	State Manpower Committee	360,000.00	160,000.00	360,000.00	(200,000.00)
011102400100	Islamic Preaching Board	1,200,000.00	1,550,000.00	1,200,000.00	350,000.00
025210300100	RUWATSAN	1,440,000.00	2,000,000.00	1,440,000.00	560,000.00
052110600100	School of Health Technology Jega	18,000,000.00	21,610,425.00	18,000,000.00	3,610,425.00
053501600100	Kebbi Environmental Protection Agency (KESEPA)	2,400,000.00	3,600,000.00	2,400,000.00	1,200,000.00
011103600100	Pri.Sch Staff Pension Board	2,400,000.00	2,400,000.00	2,400,000.00	-
052110500100	Community Direct Treatment/Review		600,000.00		600,000.00
011103500100	Local Government Pension Board	3,129,920.00	3,600,000.00	9,775,840.00	(6,175,840.00)
022205200100	Tourism Board	1,800,000.00	3,000,000.00	1,800,000.00	1,200,000.00
021510900100	Forestry 11 Project	2,400,000.00	2,400,000.00	2,400,000.00	-
014800100100	State Electoral Commission (INEC)	9,400,000.00	10,000,000.00	6,000,000.00	4,000,000.00
022205300100	Birnin Kebbi Central Market	4,800,000.00	5,000,000.00	4,800,000.00	200,000.00
021511000100	KASCOM	3,000,000.00	3,000,000.00	3,600,000.00	(600,000.00)
052110400100	School of Nursing and Midwifery	19,990,000.00	20,000,000.00	18,000,000.00	2,000,000.00
011102500100	Religious Affairs	43,080,000.00	67,700,000.00	7,200,000.00	60,500,000.00
025305001100	Project Financial Magt Unit (PFMU)	4,200,000.00	4,200,000.00	4,200,000.00	-
	Kebbi State Emergency Management Agency				
011100800100	(SEMA)	2,000,000.00	2,500,000.00	1,200,000.00	1,300,000.00
051400200100	Social Security Welfare Fund	3,600,000.00	5,000,000.00		5,000,000.00

NOTE 10B DETAILS OF OVERHEAD COST (BOARD & PARASTATALS)(contd.)

	GRAND TOTAL	1,508,169,385.89	3,540,264,204.00	1,499,974,304.63	2,040,289,899.37
	Kebbi State Development Fund				-
	Kebbi State Tsangaya Almajiri School				-
	Kebbi Medical Center Kalgo		113,700,000.00	21,000,000.00	92,700,000.00
	Miscellaneous	1,860,000.00		1,860,000.00	(1,860,000.00)
052110300100	Kebbi State Health System Dev. Proj. II	1,200,000.00	1,200,000.00	1,200,000.00	-
022000600100			6,000,000.00		6,000,000.00
011200400100	Youth Empowerment Social Support Operation	10,000,000.00	39,000,000.00	3,000,000.00	55,400,000.00
	House of Assembly Service Commission	10,600,000.00	39,000,000.00	3,600,000.00	35,400,000.00
	House of Assembly	589,755,000.00	17,000,000.00 1,341,530,779.00	533,435,000.00	17,000,000.00 808,095,779.00
	Micro Finance Banks Operation				3,088,000.00
052110700100	Community and Social Development Project		3,088,000.00		2 088 000 00
022000400100	Kebbi State Bureau of Statistics				-
023400500100	Sir Ahmadu Bello International Airport B/Kebbi	60,000,000.00	82,500,000.00	60,000,000.00	22,500,000.00
055100200100	Council of Chiefs	2,000,000.00	2,000,000.00	2,149,560.00	(149,560.00)
011102100900	Kebbi State Contriburtory Pension Board		12,000,000.00		12,000,000.00
011101000100	Due Process		24,000,000.00	2,803,000.00	21,197,000.00
011103300100	State Agency for Control of AIDS/HIV		10,000,000.00		10,000,000.00
	Primary Health Care Development Agency	12,000,000.00	24,000,000.00	24,000,000.00	-
051702100100	Kebbi State University Aliero	60,000,000.00	280,000,000.00	60,000,000.00	220,000,000.00
	Abdullahi Fodio Islamic Center	6,000,000.00	6,900,000.00	6,000,000.00	900,000.00
051700300100	State Universal Basic Education Board (SUBEB)	155,749,000.00	340,000,000.00	93,455,000.00	246,545,000.00

DETAILS OF CONSOLIDATED REVENUE FUND CHARGES

NOTE 11



CODES	MINISTRY/DEPARTMENT	PREVIOUS YEAR	ORIGINAL	CURRENT YEAR	VARIANCE
		Actual 2017	BUDGET 2018	ACTUAL 2018	
		N	Ν	Ν	Ν
	JUDICIARY:-				
032605100100	High Court	-	26,000,000.00	10,727,385.12	15,272,614.88
032605300100	Sharia Court of Appeal	-	26,000,000.00	5,259,844.56	20,740,155.44
031801100100	Judicial Service Commission	17,267,211.00	18,581,124.00	21,332,957.30	(2,751,833.30)
014000100100	Office of the Auditor General	5,259,844.56	5,553,017.00	5,259,844.56	293,172.44
014700100100	Civil Service Commission	28,442,864.00	28,720,121.00	27,336,306.72	1,383,814.28
032600200100	Law Reform Commission	17,517,686.04	17,718,245.00	-	17,718,245.00
022000700100	Pension & Gratuities	6,152,869,267.89	6,600,000,002.00	4,727,472,090.19	1,872,527,911.81
011103700100	Local Government Service Commission	14,132,945.80	28,720,121.00	22,023,339.60	6,696,781.40
014000100200	Local Government Audit	5,259,844.56	5,552,956.00	5,259,844.56	293,111.44
022000700100	Payment of Allowance to Board Members	6,000,000.00	6,000,000.00		6,000,000.00
011200400100	House of Assembly Service Commission	31,442,864.00	39,596,014.00	27,336,306.72	12,259,707.28
014800100100	Kebbi State Independent Electoral Commission	44,783,424.00	47,872,572.00	27,336,306.60	20,536,265.40
011102100900	State Contributory Pension Commission	-	28,720,021.00	27,336,306.60	1,383,714.40
014800100100	Fiscal Responsibility Commission	-	39,596,012.00		39,596,012.00



011102100900	SUNDRY CONTRIBUTIONS	-			-
025000100100	Provision for payment of salaries & Allowances of				-
022000700100	the Governor & Political Office holders	88,010,653.68	120,000,000.00	211,532,971.56	(91,532,971.56)
022000700100	Provision of Adjustment of Salaries & Allowances	-	215,600,000.00		215,600,000.00
022000700100	House of Assembly Members Allowance	66,486,789.72	240,000,000.00	182,584,713.00	57,415,287.00
022000700100	Leave Grant	606,423,630.74	102,938,749.00	610,722,300.72	(507,783,551.72)
022000700100	Constituency Support		50,000,000.00		50,000,000.00
	TOTAL CRF CHARGES (PERSONNEL COST)	7,083,897,025.99	7,647,168,954.00	5,911,520,517.81	1,735,648,436.19
022000700100	Loan Repayment & Interest(External Loan)	584,832,940.81	1,084,832,940.00	461,645,217.32	623,187,722.68
022000700100	Staff Housing Loan Senior/Junior		118,855,000.00		118,855,000.00
022000700100	Motor Vehicle Refurbishing Advance			113,000,000.00	(113,000,000.00)
022000700100	Other Internal Loan Repayment	3,170,873,289.72	4,241,440,041.00	3,186,665,796.00	1,054,774,245.00
	SUNDRY CONTRIBUTIONS				-
022000700100	10% Locally Generated Revenue Payment to L.G		200,000,000.00	128,411,423.75	71,588,576.25
022000700100	5% Contribution to Council of Chief	2,149,560.00	10,000,000.00	2,149,560.00	7,850,440.00
022000700100	State Gov't Contribution S S W F	51,178,685.24	85,000,000.00	84,662,224.84	337,775.16
	TOTAL CRF CHARGES (OVERHEAD COST)	3,809,034,475.77	5,740,127,981.00	3,976,534,221.91	1,763,593,759.09
	GRAND TOTAL	10,892,931,501.76	13,387,296,935.00	9,888,054,739.72	3,499,242,195.28



DETAILS OF CAPITAL EXPENDITURE



CODES	CODES MINISTRY/DEPARTMENT PREV		ORIGINAL	CURRENT YEAR	VARIANCE
		ACTUAL 2017	BUDGET 2018	ACTUAL 2018	
	ECONOMIC SECTOR	Ν	Ν	Ν	Ν
021500100100	Ministry of Agriculture including Irrigation	7,222,928,313.00	12,798,643,291.00	5,630,838,787.99	7,167,804,503.01
	Ministry of Animal Health Husbandry and				
021600100100	Fisherias	750,887,474.00	1,491,433,445.00	56,365,690.00	1,435,067,755.00
053500100100	Ministry of Environment (Forestry)	40,885,000.00	951,702,391.00	26,670,000.00	925,032,391.00
	Ministry of Commerce & Industries				
022200100100	(Manufacturing)	123,248,224.00	3,415,000,000.00	45,347,752.00	3,369,652,248.00
023100300100	Rural Elecrification Board (Power Supply)	1,124,877,001.00	1,555,000,000.00	1,506,930,224.67	48,069,775.33
023400100100	Ministry of Works & Transport	18,490,108,519.21	22,694,300,000.00	15,356,850,139.36	7,337,449,860.64
	TOTAL ECONOMIC SECTOR	27,752,934,531.21	42,906,079,127.00	22,623,002,594.02	20,283,076,532.98
	SOCIAL DEVELOPMENT SECTOR				
051700100100	Ministry of Education	6,642,597,662.91	11,786,822,983.00	5,807,345,359.33	5,979,477,623.67
051900100100	Ministry of Highier Education	2,229,704,163.00	5,047,000,000.00	2,003,635,179.09	3,043,364,820.91
051702100100	State University Aliero		520,000,000.00	27,432,244.00	492,567,756.00
051700300100	State Universal Basic Education (UBE) Board	3,529,445,359.00	3,600,000,000.00	33,488,310.40	3,566,511,689.60
052100100100	Ministry of Health	2,326,947,408.00	4,021,000,000.00	1,599,196,973.88	2,421,803,026.12
052100300100	Primary Health Care Development Agency		965,388,411.00	113,338,281.10	852,050,129.90
011103300100	State Agency for Control of Aids		50,000,000.00		50,000,000.00
012300100100	Ministry of Information	541,987,235.00	1,730,000,000.00	154,133,074.20	1,575,866,925.80



DETAILS OF CAPITAL EXPENDITURE (contd.)



051300100100	Ministry of Youth and Social Development	155,412,172.00	660,000,000.00	201,742,865.00	458,257,135.00
	TOTAL SOCIAL DEVELOP. SECTOR	15,426,093,999.91	28,380,211,394.00	9,940,312,287.00	18,439,899,107.00
	REGIONAL SECTOR				
025200100100	Ministry of Water Resources and Rural Developm	ent 3,188,636,617.91	6,342,500,000.00	2,306,140,135.82	4,036,359,864.18
025300100100	Ministry of Land & Housing	3,239,619,245.00	4,040,899,581.00	1,559,853,173.19	2,481,046,407.81
055100100100	Ministry for Local Government & Chieftancy		52,800,000.00		52,800,000.00
	TOTAL REGIONAL SECTOR	6,428,255,862.91	10,436,199,581.00	3,865,993,309.01	6,570,206,271.99
	ADMINISTRATION SECTOR				
	Office of The Secretary to the State				
011101300100	Government (SSG)	7,890,616,674.27	14,453,920,643.00	6,941,908,224.62	7,512,012,418.38
012500100100	General Administration	136,941,000.00	637,000,000.00	67,237,231.80	569,762,768.20
012400700100	Fire Service	9,255,000.00	378,000,000.00		378,000,000.00
022000100100	Ministry of Finance	1,456,987,848.00	5,662,000,000.00	1,074,196,259.19	4,587,803,740.81
022000300100	Ministry of Budget & Economic Planning	415,623,000.00	3,086,500,000.00	8,500,000.00	3,078,000,000.00
032600100100	Ministry of Justice	10,500,000.00	7,600,000.00	109,578,500.00	(101,978,500.00)
032605100100	High Courts	39,503,572.00	327,000,000.00	104,667,743.50	222,332,256.50
032605300100	Sharia Courts	18,536,818.00	490,000,000.00	74,752,000.00	415,248,000.00
051400100100	Ministry of Women Affiars & Social	87,910,500.00	548,959,024.00	720,259,882.28	(171,300,858.28)
011200300100	Kebbi State House of Assembly		510,000,000.00	798,332,548.84	(288,332,548.84)
011200400100	Kebbi State House of Assembly Service		32,000,000.00	2,557,500.00	29,442,500.00
011103000100	CONTINGENCY FUND		590,259,730.00		590,259,730.00
	TOTAL ADMINISTRATION SECTOR	10,065,874,412.27	26,723,239,397.00	9,901,989,890.23	16,821,249,506.77
	GRAND TOTAL	54,543,226,869.11	108,445,729,499.00	46,331,298,080.26	62,114,431,418.74

DETAILS OF DIVIDENDS RECEIVED



S/NO	DATE RECEIVED	NAME OF COMPANY	AMOUNT
1	12/9/2018	UBA PLC	572,373.00
2	23/4/2018	UBA DIVE	1,860,212.25
3	27/3/2018	AFRI PEODENTIAL	24,689.24
4	29/3/2018	AFRI LAND DIV. 4	9,539.46
5	28/3/2018	UNITED CAPITAL PLC	21,412,341.20
6	22/3/2018	LEGACY PENSION FUND MANAGEMENT	20,435,505.24
7	16/5/2018	INAPCO CIV.55	1,772,959.50
8	25/5/2018	FIDELITY BANK PLC DIV . 13	6.04
9	25/5/2018	FIDELITY BANK PLC DIV . 13	132,769.89
10	25/5/2018	FIDELITY BANK PLC DIV . 13	260,356.73
11	25/5/2018	FIDELITY BANK PLC DIV . 13	415,800.00
12	11/8/2018	FCMB GROUP PLC	1,282,688.00
13	12/9/2018	LARFAGE AFRICA PLC	485,857.05
14	27/9/2018	LARFAGE AFRICA PLC	565,191.90
15	16/5/2018	FBN HOLDINGS PLC	1,409,419.58
16	7/10/2018	GUARANTY TRUST BANK PLC	383,522.00
17	23/10/2018	CONOIL PLC	205,943.85
18	7//11/2018	PZ CUSSIONS PLC	336,913.65
		TOTAL	51,566,088.58



DETAILS OF INTERNAL LOAN



S/NO	BANKS	ORIGINAL	CURRENT YEAR	VARIANCE
		BUDGET 2018	ACTUAL 2018	
1	CBN/UBA Commercial Agricultural Loan	5,000,000,000.00		
2	Budget Support Facility	8,674,708,001.00		
	CBN Medium-Small-Medium Enterprises			
3	Development Programme (MSMETD)	2,000,000,000.00		
4	Commercial Bank Loan for Solid Miniral Sector	4,000,000,000.00		
5	Bank Loan for Hotels Rehabilitation	1,250,000,000.00		
6	BOI Real Sector Funds	4,000,000,000.00		
7	JAIZ Bank Loan for Empowerment	2,000,000,000.00		
8	FGN Infrastructure Support Facility	1,700,000,000.00		
	TOTAL	28,624,708,001.00		



DETAILS OF EXTERNAL LOAN REPAYMENT

S/NO	-		CURRENT YEAR	VARIANCE
		BUDGET 2018	ACTUAL 2018	
1	JANUARY	90,402,745.00	36,342,977.01	54,059,767.99
2	FEBRUARY	90,402,745.00	38,342,977.01	52,059,767.99
3	MARCH	90,402,745.00	38,695,926.33	51,706,818.67
4	APRIL	90,402,745.00	38,695,926.33	51,706,818.67
5	MAY	90,402,745.00	38,695,926.33	51,706,818.67
6	JUNE	90,402,745.00	38,695,926.33	51,706,818.67
7	JULY	90,402,745.00	38,695,926.33	51,706,818.67
8	AUGUST	90,402,745.00	38,695,926.33	51,706,818.67
9	SEPTEMBER	90,402,745.00	38,695,926.33	51,706,818.67
10	OCTOBER	90,402,745.00	38,695,926.33	51,706,818.67
11	NOVEMBER	90,402,745.00	38,695,926.33	51,706,818.67
12	DECEMBER	90,402,745.00	38,695,926.33	51,706,818.67
	TOTAL	1,084,832,940.00	461,645,217.32	623,187,722.68



DETAILS OF INTERNAL LOANS REPAYMENT

NOTE 16

S/NO	MONTH	ORIGINAL	CURRENT YEAR	VARIANCE
		BUDGET 2018	ACTUAL 2018	
1	JANUARY	353,453,336.75	264,239,440.81	89,213,895.94
2	FEBRUARY	353,453,336.75	264,239,440.81	89,213,895.94
3	MARCH	353,453,336.75	264,239,440.81	89,213,895.94
4	APRIL	353,453,336.75	264,239,440.81	89,213,895.94
5	MAY	353,453,336.75	264,239,440.81	89,213,895.94
6	JUNE	353,453,336.75	264,239,440.81	89,213,895.94
7	JULY	353,453,336.75	264,239,440.81	89,213,895.94
8	AUGUST	353,453,336.75	268,187,567.38	85,265,769.37
9	SEPTEMBER	353,453,336.75	264,239,440.81	89,213,895.94
10	OCTOBER	353,453,336.75	268,187,567.38	85,265,769.37
11	NOVEMBER	353,453,336.75	268,187,567.38	85,265,769.37
12	DECEMBER	353,453,336.75	268,187,567.38	85,265,769.37
	TOTAL	4,241,440,041.00	3,186,665,796.00	1,054,774,245.00

BANKS BALANCES



OT		17
ΟΤ	Ε.	
 <u> </u>	_	

S/NO.	NAME OF BANKS	TOTAL AMOUNT
1	U. B. A. Infrastructure	345,818.64
2	U. B. A. Main Account	4,352,153,582.47
3	U.B.A. Treasury Single Account (TSA)	8,315,853.49
4	U. B. A. Paris Club Refund	17,066,588,296.60
5	U.B.A. CACS Account	552,093,607.20
6	Heritage Bank Main	304,167.65
7	Heritage Bank Feeding	363,553.31
8	Zenith Bank Salary	277,719,161.08
9	Zenith Bank Civilian Pension	32,717,292.39
10	Zenith Bank Bail Out	1,876,082.30
11	Zenith Bank Retention Deposit Account	292,161,941.28
12	FBN Kebbi State BIR Deposit	
13	Eco Bank (1) VAT Account	692,824,723.19
14	Eco Bank A. Gs Recovery Fund	19,215,742.54
15	Access Bank Main	22,125,791.20
16	Access Bank ECA Backed Loan Dedicated Account)	29,835,999.28
17	Jaiz Bank A.Gs Main	747,907,982.79
18	Jaiz Bank A.Gs Main II	10,016,311.69
19	KBHS A. Gs Main Account	139,358.27
20	KBHS & L Sales of Govt. Qtrs	238,813,208.99
21	KBHS& L Staff Housing Loan	23,464,663.01
22	G T B Main Account	35,652,591.54
23	G T B Fatilizer Account	10,369,068.48
	TOTAL	24,610,214,797.15



DETAILS OF SPECIAL IMPREST

S/NO	MINISTRIES/DEPARTMENT	AMOUNT
1	Ministry Of Information	248,176,362.00
2	Ministry Of Youth & Sport	170,826,435.00
3	Ministry Of Health	313,747,121.75
4	Ministry Of Education	534,480,979.30
5	Ministry Of Commerce	13,951,400.00
6	Ministry Of Land	168,289,304.00
7	Ministry Of Women Affairs	598,100,806.00
8	Ministry Of Environment	67,170,000.00
9	Cabinet Office	1,773,867,787.99
10	Ministry of Agriculture	146,602,739.00
11	Ministry of Animal Husbandry	23,500,000.00
12	Establishment & Pension	4,000,000.00
13	Arabic & Islamic Education Board	29,026,249.00
14	General Aministration	45,200,595.00
15	KB TV	5,000,000.00
16	Ministry of Finance	84,700,000.00
17	Government House	324,326,645.00
18	Ministry Of Water Resources	113,738,871.45
19	Ministry of Budget	205,603,200.00
20	Special Services	265,980,000.00
21	Sir Ahmadu Bello Int. Airport	1,740,000.00
22	Ministry of Higher Education	32,355,486.00
23	Kebbi Radio	3,929,000.00
24	SURE P.	10,090,650.00
25	SSMB	700,000.00
26	Kebbi State Contributory Pension	4,000,000.00
27	Social Security	37,926,250.00
28	KARDA	5,415,000.00
29	KESEPA	7,585,000.00
	TOTAL	5,174,312,981.49

DETAILS OF INVESTMENT



				BONUS/ADDI			
				TIONAL/	TOTAL SHARE		PRESENT VALUE IN
S/NO	YEAR	COMPANY	INITIAL SHARE	DECREASE	HOLDINGS	PRINCE	NAIRA
Α		BANK SECTOR	N	Ν	Ν	Ν	Ν
1	1995	FIRST BANK PLC	6,521,389.00		6,521,389.00	6.90	44,997,584.10
2	1995	UNION BANK PLC	581,311.00	415,222.00	996,533.00	5.33	5,311,520.89
3	1995	UBA BANK	2,679,540.00		2,679,540.00	10.30	27,599,262.00
4	1994/95/2005	FIDELITY BANK PLC	8,171,037.00		8,171,037.00	2.45	20,019,040.65
5	2004	GUARANTY TRUST BANK PLC	1,420,452.00		1,420,452.00	4.53	6,434,647.56
6	2004	FCMB PLC	434,958.00		434,958.00	1.41	613,290.78
7	1995/2002/2005	STERLING BANK PLC	3,871,887.00		3,871,887.00	1.03	3,988,043.61
8		UNION BANK PLC	8,385.00		8,385.00	6.43	53,915.55
9	1995	SAVANNAH BANK PLC	500,000.00		500,000.00	0.50	250,000.00
10	1992/2010	UNITY BANK PLC	53,177,782.00		53,177,782.00	0.53	28,184,224.46
11	2007	JAIZ BANK	3,000,000.00		3,750,000.00	63.00	236,250,000.00
		SUB TOTAL					373,701,529.60
В		DEVELOPMENT FINANCE SECTOR			-		-
1	1995	KEBBI HOME SAVINGS & LOAN	200,321,804.00		200,321,804.00	1.00	200,321,804.00
2	1994	URBAN DEV. BANK PLC	5,161,290.00		5,161,290.00	1.00	5,161,290.00
3	2006	DEAP CAPITAL MGT & TRUST PLC	727,500.00		727,500.00	0.50	363,750.00
4	2010/11	Aso Saving/Loan PLC	40,000,000.00		40,000,000.00	0.50	20,000,000.00
5	2005/2006	ATLASS PORTFOLIO LTD	121,430,500.00		121,430,500.00	0.50	60,715,250.00
6	2004/2011/2014	LEGACY PENSION FUND LTD	27,889,932.00	493.15	27,890,425.15	3.74	104,310,190.06
7	2011/2012	UBA CAPITAL PIc	385,436.00		385,436.00	3.69	1,422,258.84
8	2011/2012	AFRICA PRUDENTIAL REGISTRARS	96,359.00		96,359.00	4.21	405,671.39
		SUB TOTAL					392,700,214.29

DETAILS OF INVESTMENT (CONTD.)

NOTE 19



							
C		INSURANCE SECTOR					
	1992	INTERCON. WAPIC PLC	213,706.00		213,706.00	0.50	106,853.00
	10/6/1972	ROYAL EXCHANGE ASS.	862,008.00	363,708.00	1,225,716.00	0.50	612,858.00
	10/9/1975	UNIC INSURANCE	104,532.00		104,532.00	0.50	52,266.00
		SUB TOTAL					771,977.00
D		BUILDING MATERIALS SECTOR					
	1975/2010	CEMENT CO. NORTHERN NIG. PLC	61,380,000.00		61,380,000.00	9.35	573,903,000.00
	2000	LAFARGE (WAPCO) PLC	1,000,990.00		1,000,990.00	45.00	45,044,550.00
	2010	DANGOTE CEMENT PLC	30,800.00		30,800.00	230.00	7,084,000.00
		SUB TOTAL					626,031,550.00
E		TELECOM SECTOR					
	1994/95	INTERCELLULAR PLC	48,195,000		48,195,000.00	1.00	48,195,000.00
		SUB TOTAL					48,195,000.00
F		CONSTRUCTION SECTOR					
	1992	ROADS NIG PLC	661,333.00		661,333.00	6.6	4,364,797.80
	2009	Costain West Africa PLC	90,000.00		90,000.00	0.5	45,000.00
		SUB TOTAL					4,409,797.80
G		REAL ESTATE SECTOR					
	1998	UACN PROPERTY PLC	137,500.00	171,815.00	309,315.00	2.67	825,871.05
	2012SCH	(consolidated scheme shares) UBA PLC					
		AFRILAND PROPERTIES PLC	96,359.00	9,635.00	105,994.00	3.61	382,638.34
		SUB TOTAL					1,208,509.39
Н		CONGLOMERATES SECTOR					
	1998	AG. LEVENTIS NIG. PLC	628,024.00		628,024.00	1.70	1,067,640.80
	16/11/79	JOHN HOLT PLC	1,196,715.00		1,196,715.00	50.00	59,835,750.00
	14/12/88	UNILEVER PLC	520,000.00		520,000.00	40.22	20,914,400.00
	14/12/88	UACN PLC	757,885.00		757,885.00	16.90	12,808,256.50

DETAILS OF INVESTMENT (CONTD.)



	14/0/70		226 014 00	<u> </u>	226 014 00	50.00	11 245 700 00
	14/8/73	CFAO NIG. PLC	226,914.00		226,914.00	50.00	11,345,700.00
	14/12/88	P.Z IND. PLC	748,697.00		748,697.00	20.60	15,423,158.20
	1988	Nestle Foods PLC	15,000.00		15,000.00	1,485.00	22,275,000.00
		SUB TOTAL					143,669,905.50
I		AUTOMOBILE/TYRE SECTOR					
	1/11/1977	DUNLOP NIG PLC	1,250,827.00		1,250,827.00	0.5	625,413.50
		SUB TOTAL					625,413.50
J		PETROLEUM MARKET SECTOR					
	1994/95/12/14	OANDO PLC	768,770.00	185,814.00	954,584.00	5.99	5,717,958.16
	1994/95	CON OIL PLC	73,815.00		73,815.00	28.00	2,066,820.00
	14/12/88	MOBIL PLC	25,000.00	30,000.00	55,000.00	186.96	10,282,800.00
	2000	Forte (AFRINCAN PETROLEUM PLC)	<u> </u>	<u>89,602.00</u>	1 <u>79,20</u> 4. <u>0</u> 0	43.48_	7, <u>791,789.9</u> 2
	2000	ETERNAL OIL	25,590.00		25,590.00	4.49	114,899.10
		SUB TOTAL					25,974,267.18
К		AGRICIAGRO ALLIED SECTOR					
		ARABLE CROP DEV. MARKETING CO.	8,330,000.00		8,330,000.00	1.00	8,330,000.00
		SUB TOTAL					8,330,000.00
L		INDUSTRIAL/DOMESTIC SECTOR					
	10/4/1976	SOKOTO FURNITURE FACTORY	742,709.00		742,709.00	1.00	742,709.00
	14/12/88	KADUNA TEXTILE LTD	162.00		162.00	1.00	162.00
	1978	ZAMFARA TEXTILES LTD	763,200.00		763,200.00	1.00	763,200.00
		SUB TOTAL					1,506,071.00
		POWER SECTOR		I		 	
		NIGER DELTA POWER HOLDING CO PLC	12,332,739.00		12,332,739.00	1.00	12,332,739.00
		SUB TOTAL					12,332,739.00
		GRAND TOTAL					1,639,456,974.26

DETAILS OF STAFF LOANS & ADVANCES



S/NO	DESCRIPTION	AMOUNT OUTSTANDING AS AT 31/12/2018
		N
1	Housing Scheme Kalgo Quarters	170,522,500.00
2	KB Housing Scheme 2nd Aliero Quarters	222,148,520.42
3	Housing Loan Cash Granted	4,322,257.30
4	Car Loan for Political Office Holders	16,205,705.00
	TOTAL	413,198,982.72

DETAILS OF EXTERNAL LOANS



S/NO	CREDITOR	DESCRIPTION OF LOAN/ MULTILATERAL DEBTS	OUTSTANDING BAL. AS AT 31/12/2018	OUTSTANDING BAL. AS AT 31/12/2018
		PROJECT	IN USD	IN NAIRA
1	AFDF	Kebbi State Health Service Rehabilitation Project ADF(18%)USD	418,725.31	143,823,769.48
2	AFDF	Kebbi State Health Service Rehabilitation Project ADF(18%)FRF(EUR)	684,579.16	268,361,876.51
3	AFDF	Kebbi State Health Service Rehabilitation Project ADF(18%)CHF	43,934.24	17,223,100.76
4	AFDF	Kebbi State Health Service Rehabilitation Project ADF(18%)DEM(EUR)	3,395,310.39	1,125,986,784.64
5	AFDF	Kebbi State Health Service Rehabilitation Project ADF(18%)EUR	2,912,256.54	971,179,310.96
6	IDA	Kebbi State Community Based Poverty Reduction IDA	9,979,949.83	4,730,596,018.92
7	IDA	Kebbi State Health System Development IDA	3,225,972.67	1,536,659,821.63
8	IDA	Kebbi State National Fadama II IDA	5,367,370.99	2,600,705,939.49
9	IDA	Kebbi State HIV/AID Programme IDA	1,835,751.23	877,470,730.43
10	IDA	Kebbi State Community and Social Development Project	4,474,898.83	2,471,039,133.93
11	IDA	Kebbi State Health System Development Project(Additional Financing)	2,683,518.28	1,420,091,038.59
12	IDA	Kebbi State Third National Fadama Development Project IDA	4,178,206.72	2,359,934,719.59
13	IFAD	Kebbi State Community Based Agric & Rural Dev. Project IFAD XDR	3,368,873.42	2,971,615,866.31
14	IDA	Kebbi State Second HIV/AID Programme Dev. Project	3,036,187.12	1,436,845,192.67
		TOTAL	45,605,534.73	22,931,533,303.91

INTERNAL LOANS PAYABLE

NOTE 22



S/NO	LOAN DETAILS	AMOUNT
1	Excess Crude Account Backed Loan	9,460,764,516.68
2	2 Kebbi Home Saving & Loan 1,02	
3	Budget Support Facility	16,869,000,000.00
4	Salary Bailout	6,725,286,141.99
5	Commercial Agric. Credit Scheme	2,691,621,876.89
6	Contractors Arrears	26,262,396,072.51
7	Pension and Gratuity Arriears	4,410,431,671.83
	TOTAL	67,442,233,186.56

TOTAL REVENUE COLLECTED BY MINISTRIES, DEPARTMENT AND AGENCIES MDA's



SUB HEARD	MINISTRY/DEPARTMENT	PREVIOUS YEAR	ORIGINAL	CURRENT YEAR	VARIANCE
		ACTUAL 2017	BUDGET 2018	ACTUAL 2018	
1	Board of Internal Revenue	3,584,386,423.70	4,560,700,000.00	4,025,916,386.50	534,783,613.50
2	Judiciary	9,760,578.36	16,210,000.00	9,127,565.00	7,082,435.00
3	Ministry of Agriculture	48,645,925.00	1,067,268,012.00	123,728,384.57	943,539,627.43
4	Ministry of Works	8,749,503.31	40,000.00	580,794.57	(540,794.57)
5	Ministry of Health	644,000.00	1,010,000.00	791,090.00	218,910.00
6	Ministry of Finance	227,364,984.98	88,778,814.00	169,060.61	88,609,753.39
7	Ministry of Justice	3,684,508.15	100,000,000.00	599,777.47	99,400,222.53
8	Ministry of Education	2,568,176.78	3,400,000.00	2,653,000.00	747,000.00
9	Ministry of Land & Housing	53,476,661.00	63,320,504.00	56,700,711.77	6,619,792.23
10	Ministry of Information	-			-
11 -	Ministry of Youth & Sports — —				_ _
12	Ministry of Environment	953,000.00	10,889,320.00	468,500.00	10,420,820.00
13	Ministry of Commerce	5,110,493.00	6,000,000.00	2,552,700.00	3,447,300.00
14	Cabinet Office	-			-
15	Water Board	136,428,743.19	287,350,000.00	197,945,674.47	89,404,325.53
16	KARDA	1,045,170.00			-
17	KASCOM			151,361,164.00	
18	Kebbi Radio	6,238,344.00	7,000,000.00	4,733,747.59	2,266,252.41
19	Kebbi Television	723,000.00	1,600,000.00	204,000.00	1,396,000.00
20	Housing Corporation	1,991,915.00	5,300,000.00	1,926,000.00	3,374,000.00
21	B/Kebbi Central Market	2,829,400.00	1,900,000.00	2,456,190.00	(556,190.00)
22	State University Aliero	154,051,220.00	50,000,000.00	2,105,000.00	47,895,000.00
23	Civil Service Commission				-
24	School of Health Tech Jega	10,031,800.00	6,500,000.00	23,271,330.00	(16,771,330.00)
25	College of Education Argungu	13,281,000.00	4,000,000.00	106,640,850.00	(102,640,850.00)



NOTE 23 TOTAL REVENUE COLLECTED BY MDA's (CONTD.)

26	College of Basic Studies Yauri	1,919,280.00	1,920,000.00	26,658,670.00	(24,738,670.00)
27	College of Agriculture Zuru	2,053,194.50	3,600,000.00	10,167,330.00	(6,567,330.00)
28	Forestry 11 project	900,200.00	140,000.00	347,800.00	(207,800.00)
29	Control Post Consultant		10,000,000.00		10,000,000.00
30	Board of Survey	45,458,500.67	50,000.00	1,893,000.00	(1,843,000.00)
31	Hotel & Tourism Board	2,111,300.00	15,000,000.00	7,175,381.70	7,824,618.30
32	Argungu Fishing Festival	-			-
33	Kebbi Hotel Abuja	40,000,000.00	20,000,000.00		20,000,000.00
34	Office of the Auditor General	20,000.00	30,000.00	20,000.00	10,000.00
35	School of Nursing & Midwifery	7,506,505.00	1,150,000.00	31,746,300.00	(30,596,300.00)
36	Scholarship Board	300,000.00		1,500,000.00	(1,500,000.00)
37	Government Printing Press	-			-
38	Abduiiahi Fodio Islamic Center	-	10,000,000.00	14,110,000.00	(4,110,000.00)
39	KUDA	3,802,400.00	6,350,000.00	7,554,244.07	(1,204,244.07)
40	Quarry Golongo	-			-
41	Tenders Board	265,586.75	8,500,000.00	231,700.00	8,268,300.00
42	Sir Yahaya Hospital	39,438,770.20	25,000,000.00	15,425,675.00	9,574,325.00
43	Polytechnic D/Gari	2,324,000.00	1,100,000.00	3,041,260.00	(1,941,260.00)
44	General Hospital Suru	215,550.00		103,869.00	(103,869.00)
45	R. E. B	-			-
46	Sir Ahmadu Bello Int. Airport	1,648,600.00	26,880,000.00	36,026,369.00	(9,146,369.00)
47	Argungu General Hospital	299,270.00		384,634.00	(384,634.00)
48	Yauri General Hospital	29,740.00		971,283.00	(971,283.00)
49	Kamba General Hospital	242,710.00		343,270.00	(343,270.00)
50	Wara General Hospital	52,040.00		194,220.00	(194,220.00)
51	Kangiwa General Hospital	163,850.00		294,362.58	(294,362.58)
52	Bunza General Hospital	1,360,371.00		1,903,900.00	(1,903,900.00)
53	Augie General Hospital	95,550.00		81,756.73	(81,756.73)



NOTE 23 TOTAL REVENUE COLLECTED BY MDA's (CONTD.)

54	Mahuta General Hospital	103,300.00		125,000.00	(125,000.00)
55	KESEPA	50,000.00		60,000.00	(60,000.00)
56	Ministry of Water Resources	468,600.00		1,863,600.00	(1,863,600.00)
57	Ministry of Animal Health & Husb.	-	550,000.00	33,000.00	517,000.00
58	Kebbi Investment Company	-		5,500.00	(5,500.00)
59	Ministry of Higher Education	89,000.00			-
60	General Hospital Senchi	158,750.00		69,000.00	(69,000.00)
61	General Hospital Bagudo	111,500.00		278,600.00	(278,600.00)
62	General Hospital Gwandu	628,210.00		675,350.00	(675,350.00)
63	General Hospital Illo	122,600.00		133,900.00	(133,900.00)
64	General Hospital Jega	288,430.00		293,154.00	(293,154.00)
65	General Hospital Kaoje — — —	— — — 1 10,010.0 0—		— — — 7 8, 0 25.00	— — (78 , 02 5 .0 0)
66	General Hospital Maiyama	30,510.00		148,650.00	(148,650.00)
67	General Hospital Ribah	43,420.00		200,531.00	(200,531.00)
68	General Hospital Shanga	174,160.00		250,450.00	(250,450.00)
69	General Hospital Bena	68,100.00		140,300.00	(140,300.00)
70	General Hospital Wasagu	139,240.00		124,285.00	(124,285.00)
71	General Hospital Zauro	28,640.00		316,510.00	(316,510.00)
72	General Hospital Kambaza	49,150.00		187,750.00	-
73	General Hospital Zuru	449,640.00		778,900.00	(778,900.00)
74	Hafsat Eye Clinic	200,790.00		1,203,720.00	(1,203,720.00)
75	General Hospital Aliero			269,528.00	(269,528.00)
76	General Hospital Dirin Daji			250,101.00	(250,101.00)
77	General Hospital Koko			191,000.00	
78	General Hospital Dakin Gari			177,000.00	
	GRAND TOTAL	4,425,486,314.59	6,411,536,650.00	4,881,960,805.63	1,529,575,844.37

1 1 ТТ T T 1

1 1

